

International Research Journal of Pure & Applied Chemistry

22(1): 1-7, 2021; Article no.IRJPAC.64438 ISSN: 2231-3443, NLM ID: 101647669

Effect of Germination on Nutritional Composition of Common Buckwheat (*Fagopyrum esculentum Moench*)

K. Shreeja¹, S. Suchiritha Devi^{1*}, W. Jessie Suneetha² and B. Neeraja Prabhakar³

¹Post Graduate and Research Centre, Department of Foods & Nutrition, Professor Jayashankar Telangana State Agricultural University, Rajendranagar, Hyderabad - 500 030, India. ²Krishi Vigyan Kendra, PJTS Agricultural University, Wyra, Khammam, Telangana, India. ³Sri Konda Laxman Telangana State Agricultural University, Budwel, Hyderabad, Telangana-500030, India.

Authors' contributions

This work was carried out in collaboration among all authors. Author KS performed work, statistical analysis and wrote the first the first draft of the manuscript. Authors SSD, WJS and BNP designed study, managed literature and approved final manuscript. All authors read and approved the final manuscript.

Article Information

DOI: 10.9734/IRJPAC/2021/v22i130350 <u>Editor(s):</u> (1) Dr. Richard Sawadogo, Research Institute for Health Sciences, Burkina Faso. <u>Reviewers:</u> (1) Gülsüm Ebru Özer Uyar, Kocaeli University, Turkey. (2) José Marques Lopes, Federal University of Bahia, Brazil. Complete Peer review History: <u>http://www.sdiarticle4.com/review-history/64438</u>

Original Research Article

Received 02 January 2021 Accepted 30 January 2021 Published 31 January 2021

ABSTRACT

There is a growth trend in buckwheat consumption, as it has high nutritional value. Buckwheat is the main form consumed, although the consumption of buckwheat sprouts is increasingly popular in the world. Buckwheat grains were germinated at 30°C for 48 hours with 12 hours of soaking in BOD incubator followed by drying at 60°C. Germination process has increased moisture, protein and crude fiber (11.03% - 12.77%, 10.22% - 12.14% and 0.92% - 1.44%). Minerals such as sodium and potassium were also increased. Total and reducing sugars were increased and starch content has decreased with the germination process. Germinated buckwheat flour can be used in the formulations of nutraceutical foods.

*Corresponding author: E-mail: sucharithadevi.hyd@gmail.com;

Keywords: Buckwheat; psueodcereals; nutricereals; proximates; carbohydrates; energy; starches; minerals.

1. INTRODUCTION

Pseudocereals are the seeds resembling cereals in function and composition. Amaranth, guinoa and buckwheat are the commonly used pseudocereals. Among the main nine species of buckwheat, common buckwheat and tartary buckwheat are widely grown species [1]. Government of India declared two pseudocereals, amaranth and buckwheat as "Nutri Cereals" due to their high nutritive value for production and consumption to combat hidden hunger of burgeoning population. Buckwheat grains contain a variety of nutrients like proteins, polysaccharides, lipids, dietary fiber, rutin, polyphenols along with micro elements. It has a well-balanced amino acid profile with a good amount of lysine, which is limiting amino acid in wheat and barley [2]. Minerals such as zinc, copper, and potassium from buckwheat is especially high which play an essential role in the prevention of hypertension and anemia [3].

There are many traditional food processing methods to eliminate nutritional impediments which also contribute to alleviation of existing micronutrient deficiencies. Germination is the one of the widely accepted technique in cereal grains that helps in breakdown and leaching of anti-nutrients like phytate and protease inhibitors and activating enzyme systems that catalyzes the hydrolysis of reserved compounds such as proteins, starch and mineral solubility for improved bio-availability of nutritional value [4,5,6] in sorghum millet. Increased nutritional compounds were observed by [7] in foxtail, [8] in ragi, [9] C. album and [10] in brown rice. There were many reports on improved sensory. functional and nutritional properties along with clinical benefits [11-14]. The objective of this study is to investigate the effect of germination of buckwheat in its proximate, starch content, total and reducing sugars along with minerals.

2. MATERIALS AND METHODS

2.1 Preparation of Raw Material

Common buckwheat (*Fagopyrum esculentum* Moench) was procured from Assam Agricultural University, Jorhat, India. Buckwheat was graded to eliminate seeds that were damaged and deformed. The cleaned grains were soaked in distilled water for 12 hours, drained, shifted to sterilized petri plates for germination and placed in BOD incubator at 30°C for 48 hours by frequent moistening of grains. The germinated buckwheat was dried at 65°C in a tray drier for 5-6 hours to moisture content below 12.0%. The dried sprouts were grounded to flour and stored in plastic bags till analysis. Whole buckwheat flour was used as the control.

2.2 Nutritional Analysis

The analysis was carried out as per the standard AOAC procedures. Moisture, ash and protein [15,16], fat, carbohydrate and energy [17], crude fiber [18], sodium and potassium [19] were used to estimate germinated and ungerminated buckwheat flours.

3. RESULTS AND DISCUSSION

3.1 Proximate Composition

Effect of germination in buckwheat on proximate composition was presented in Table 1. Percent changes in nutrients compared with control were presented in Fig. 1.

3.2 Moisture

The moisture content of ungerminated and germinated buckwheat varied between 11.03 to 12.77%. The moisture has increased by 15.78% after germination (Fig. 1). There was significant increase of moisture in soya beans after germination from 6.71 to 63.72% as reported by [20]. As germination proceeds grains take up water from surrounding water in order to commence metabolic process. Water uptake into the grain is increased as the time increases to a certain point due to increasing in number of cells within grain becoming hydrated [6, 20].

3.3 Protein

The protein content of germinated buckwheat was 12.14%, whereas in ungerminated one was 10.22%. The increased percentage of protein after germination was 18.79% compared to ungerminated buckwheat flour (Fig.1). Similar results in germinated buckwheat were reported by [3]. The protein content of germinated quinoa grains from 11.18 to 12.32% [21]. The protein content in extrudes of brown rice before and

after germination increased from 7.8 to 8.2% [22].

The higher sprouting temperature and longer sprouting time can result in greater loss of dry weight and increase in crude protein content. The reawakening of protein synthesis upon imbibition of water before germination can lead to increased protein content in sprouted seeds [23]. The increase may be due to an enzymatic synthesis or other components losses [20].

3.4 Fat

Fat content of buckwheat decreased from 3.13 ± 0.10 g/100 g to 2.05 ± 0.15 g/100 g after germination. The percent change after germination was 34.50% (Fig.1). Sesame seeds were germinated at 35° C for 4 days decreased the fat content in sesame seeds was 23% [24]. Decrease in fat content may be due to depletion of the fat stored that contributed to the catabolic activities of the seeds during sprouting [25]. Fatty acids were oxidized to CO₂ and H₂O to generate energy for sprouting and there was synthesis of certain structural constituents in seedlings [26].

3.5 Ash

The results showed that ash content in buckwheat decreased after processing by 25.36% (Fig. 1). Ash content of the buckwheat was 2.05% and it decreased to 1.53% after germination (Table 1.). Ash content of the amaranth seeds has decreased from 2.9 to 0.5% after germination [27]. The ash content of the sorghum has varied between 2.9 to 2.65% after germination in sorghum [28]. Similar results in white sesame [29]. This fact could be explained for the mineral loss during the germination process, formation of rootlet and soaking before the germination begins [15].

3.6 Crude Fiber

The results indicated that crude fiber content of germinated buckwheat flour was higher than the ungerminated buckwheat flour by 56.52% (Fig. 1). The crude fiber content of buckwheat was 0.92% and it has risen to 1.44% after germination as shown in Table 1. The increment in crude fiber content may be attributed to the breakdown of starch. The fiber content of ungerminated millet grain flour varied between 3.5 to 3.7% whereas that of germinated grains

varied from 4.7 to 6.3% [30]. The crude fiber content of chickpea increased from 5.65 to 8.96% after germination processing [31].

3.7 Carbohydrate

The carbohydrate content of the buckwheat after germination decreased from 72.63 to 69.49% (Table 1.). The percentage decreased after germination was 4.32% (Fig. 1). There was 5.6% decrease of carbohydrate in germinated cowpea after 24 hours germination [32]. Similarly, 2.34% decrease in carbohydrate content after germination in cowpea was observed [33]. During sprouting, carbohydrates are used as source of energy for embryonic growth which explains the changes in carbohydrate content after sprouting [34].

3.8 Energy

The energy content of ungerminated buckwheat was higher than the germinated buckwheat. Energy content of buckwheat was 360 Kcal decreased to 345 Kcal (Table 1.). The percent decrease in germinated buckwheat was 4.05%. Germination of buckwheat has decreased the total carbohydrate, energy, ash, fat and increased the moisture, protein and fiber content of buckwheat.

3.9 Mineral Content

The germination has increased the mineral content of buckwheat flour as mean scores presented in Table 2. The percentage change in mineral content was shown in Fig. 2.

The results indicated that sodium content increased by 65.48% with germination. Sodium content in ungerminated buckwheat was 3.1 ppm which increased to 5.13 ppm due to germination. The potassium content of buckwheat increased from 427.6 to 517.0 ppm after germination with the increased percentage of 20.90% in germinated ones. This might be due to breakdown of internal structures. Potassium and sodium have increased from 445 ppm and 6.5 ppm before germination to 472.0 ppm and 8.4 ppm after germination respectively in sesame seeds [28]. The sodium content of mung bean, pea and lentils increased from 11.00 to 11.62, 12.00 to 12.71 and 11.00 to 11.66 ppm respectively. In as similar fashion, potassium content of mung bean, pea and lentils increased from 340.0 to 410.0, 360.0 to 415.0 and 240.0 to 300.0 ppm with germination [35].

3.10 Starch, Total and Reducing Sugars

The mean scores of starch, total and reducing sugars were presented in the Table 3. The starch content of the buckwheat decreased with the effect of germination by 8.35% (Fig. 3.). The starch content of buckwheat lowered from $42.83\pm0.35\%$ to $39.25\pm0.78\%$. The total sugars and reducing sugar content of buckwheat was increased by 76.08 and 46.77% after germination (Fig 3.). The ungerminated buckwheat content of total and reducing sugars were 1.84 ± 0.19 and $0.62\pm0.03\%$ increased to 3.24 ± 0.25 and $0.91\pm0.08\%$ with the processing effect such as germination. The content of the total and

reducing sugars were increased from 0 to 1.08 and 3.7 to 8.0% by germination in amaranth grain [31].

The effect of physico-chemical change in germinated buckwheat (*Fagopyrum esculentum* Dur) was observed in starch content which decreased from 55.8 to 51.56% whereas total and reducing sugar content have increased from 2.40 to 4.85 and 0.80 to 0.97% [3]. This might be due to increased activity of α -amylase and β -amylase enzyme that hastened the germination process resulting in breakdown of starch molecules.

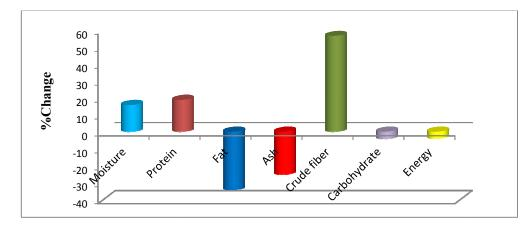


Fig 1. Percentage change in proximate composition of germinated buckwheat

Table 1	I. Proximate	composition of	germinated buckwheat
---------	--------------	----------------	----------------------

Samples	Moisture	Protein	Fat	Ash	Crude fiber	Carbohydrate	Energy
	(g/100g)	(g/100g)	(g/100g)	(g/100g)	(g/100g)	(g/100g)	(Kcal)
BW	11.03±0.17	10.22±0.32	3.13±0.10	2.05±0.17	0.92±0.12	72.63±0.41	359.64±1.98
GBW	12.77±0.17	12.14±0.25	2.05±0.15	1.53±0.15	1.44±0.08	69.49±0.60	345.06±3.42
Mean	11.90	11.18	2.59	1.79	1.18	71.11	352.35
CD	0.17	0.29	0.03	0.17	0.10	0.20	1.74
SE of	0.05	0.14	0.01	0.05	0.01	0.07	4.94
mean							
CV%	0.43	1.26	0.06	2.88	1.60	0.09	1.40
	Note: Value:	s are expresse	ed for the thre	ee determina	nts as mean ±	standard deviation	า

BW – Buckwheat GBW – Germinated buckwheat

S. no	Sample	Sodium (mg/100g)	Potassium (mg/100g)
1	BW	3.1±0.1	427.6±1.52
2	GBW	5.13±0.20	517±2.64
3	Mean	4.11	473.5
4	CD value	0.13	2.09
5	SE of mean	0.03	7.16
6	CV%	0.77	1.51

Table 2. Mineral content in selected GBW

Note: Values are expressed as mean ± standard deviation for the three determinants BW – Buckwheat GBW – Germinated buckwheat

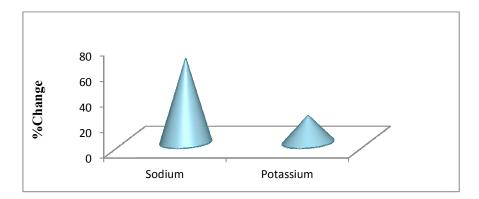
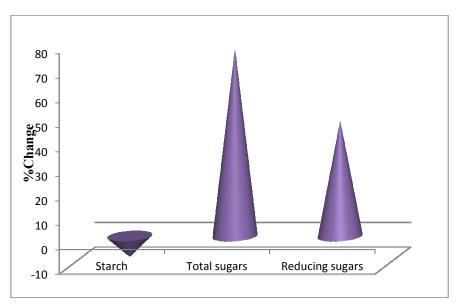


Fig. 2. Percentage change in mineral content of selected GBW

Table 3. Total and r	educing sugars	content in	selected GBW
----------------------	----------------	------------	--------------

S. No	Sample	Starch	Total sugars	Reducing sugars
1	BW	42.83±0.35	1.84±0.19	0.62±0.03
2	GBW	39.25±0.78	3.24±0.25	0.91±0.08
3	Mean	41.04	2.54	0.76
4	CD value	0.23	0.07	0.02
5	SE of mean	0.09	0.008	0.001
6	CV%	0.22	0.34	0.13

Note: Values are expressed as mean ± standard deviation for the three determinants BW – Buckwheat GBW – Germinated buckwheat





4. CONCLUSION

It can be concluded that even though there is increased protein, crude fiber, minerals, total and reducing sugars content whereas decrease in starch, total carbohydrates as well as energy due to germination. In view of this, germinated buckwheat can be incorporated in low calorie foods for diabetes, hypertensive and celiac patients as it is gluten free grain. Germination along with fermentation can increase nutritional composition and can be used in designing traditional foods to improved nutrient bioavailability. Analyzing functional, pasting, cooking and rheological properties of germinated buckwheat flour and development of functional products from it are suggestible.

ACKNOWLEDGEMENT

The authors thank PG&RC and CIC team of professor Jayashankar Telangana State Agricultural University, Rajendranagar, Hyderabad for their support throughout the research work.

COMPETING INTERESTS

Authors have declared that no competing interests exist.

REFERENCES

- 1. Gimenez-Bistada JA, Zielinski H. Buckwheat as a functional food and its effects on health. Journal of Agricultural and Food Chemistry. 2015;63:7896-7913.
- Qin P, Wang Q, Shan F, Hou Z, Ren G. Nutritional composition and flavonoids content of flour from different buckwheat cultivars. International Journal of Food Science and Technology. 2010;45(5):951-958.
- Devrajan N, Prakash P, Jindal N. Some physico-chemical properties of germinated and ungerminated buck wheat (*Fagopyrum esculentum* Dur). International Journal of Science, Environment and Technology. 2017;6(2):1491-1501.
- Afify AE, EI-Beltagi HS, Abd EI-Salam SM, Omran AA. Effect of soaking, cooking, germination and fermentation processing on proximate analysis and mineral content of three white sorghum varieties (*Sorghum bicolor* L. Moench). Notulae Botanicae Horti Agrobotanici Cluj-Napoca. 2012; 40(2):92-8.
- Ogbonna AC, Abuajah CI, Ide EO, Udofia US. Effect of malting conditions on the nutritional and anti-nutritional factors of sorghum grist. Annals of the University Dunarea de Jos of Galati Fascicle VI---Food Technology. 2012;36(2).
- Warle B, Riar C, Gaikwad S, Mane V. Effect of germination on nutritional quality of soybean (Glycine Max). Red. 2015; 1(1.3).
- 7. Laxmi G, Chaturvedi N, Richa S. The impact of malting on nutritional composition of foxtail millet, wheat and

chickpea. Journal of Nutrition and Food Sciences. 2015;5:407.

- Desai AD, Kulkarni SS, Sahoo AK, Ranveer RC, Dandge PB. Effect of supplementation of malted ragi flour on the nutritional and sensorial quality characteristics of cake. Advance Journal of Food Science and Technology. 2010;2:67– 71.
- Jan R, Saxena DC, Singh S. Physico-chemical, textural, sensory and antioxidant characteristics of gluten e free cookies made from raw and germinated chenopodium (*Chenopodium album*) flour. LWT – Food Science and Technology. 2017;71:281–287.
- Zheng YM, He RG, Zheng L, Hua P, Hu QL, Huang X. Change of anti-nutrient and phytic acid contents in brown rice during sprouting period. Journal of the Chinese Cereals and Oils Association. 2006;21:1– 4.
- Ohtsubo KI, Suzuki K, Yasui Y, Kasumi T. Bio-functional components in the processed pre-germinated brown rice by a twin-screw extruder. Journal of Food Composition and Analysis. 2005;18(4): 303-316.
- Lee YR, Kim JY, Woo KS, Hwang IG, Kim KH, Kim KJ et al. Changes in the chemical and functional components of Korean rough rice before and after germination. Food Science and Biotechnology. 2007; 16(6):1006-1010.
- Ho JN, Son ME, Lim WC, Lim ST, Cho HY. Germinated brown rice extract inhibits adipogenesis through the down-regulation of adipogenic genes in 3T3-L1 adipocytes. Plant Foods for Human Nutrition. 2013; 68(3):274-278.
- 14. Al-Qabba MM, El-Mowafy MA, Althwab SA, Alfheeaid HA, Aljutaily T, Barakat H. Phenolic Profile, antioxidant activity, and ameliorating efficacy of chenopodium quinoa sprouts against CCl4-induced oxidative stress in rats. Nutrients. 2020; 12(10):2904.
- AOAC. Official methods of analysis for moisture in flour. Association of Official Analytical Chemists. 18th ed. Arlington VA 2209, USA. AOAC 929.03. 2005;32:02.
- AOAC. Official methods of analysis for protein. Association of official analytical, chemists. 18th ed. Arlington VA 2209, USA. AOAC 984.13. 2005;04(31).

- AOAC. Official methods of analysis. Association of Official Analytical Chemists, Washington, D. C. USA; 1980.
- AOAC. Official methods of analysis for fiber. Association of Official Analytical Chemists. 14th edition. Washington DC. USA; 1990.
- AOAC. Official methods of analysis for mineral analysis. Association of Official Analytical Chemists. 14th edition. Washington DC. USA; 1990.
- Martinez AP, Martinez PC, Souza MC, Brazaca SG. Chemical change in soybean grains with germination. Food Science and Technology. 2011;31(1):23-30.
- 21. Amista MJDM, Tavano OL. The effect of germination and heat treatment on the protein digestibility and trypsin inhibition activity of quinoa grains. Brazilian Journal of Food Technology. 2013;16(1):52-58.
- 22. Ohtsubo KI, Suzuki K, Yasui Y, Kasumi T. Bio-functional components in the processed pre-germinated brown rice by a twin-screw extruder. Journal of food composition and analysis. 2005;18(4):303-16.
- 23. Nonogaki H, Bassel GW, Bewley JD. Germination—still a mystery. Plant Science. 2010;179(6):574-581.
- Hahm TS, Park SJ, Lo YM. Effects of germination on chemical composition and functional properties of sesame (*Sesamum indicum* L.) seeds. Bioresource Technology. (2009);100(4):1643-7.
- 25. Onimawo IA, Asugo S. Effects of germination on the nutrient content and functional properties of pigeon pea flour. Journal of Food Science and Technology-Mysore. 2004;41(2):170-4.
- 26. Kwon TB. Changes in rutin and fatty acids of buckwheat during germination. Korean Journal of Food and Nutrition.1994:1225-4339.
- 27. De-Ruiz AC, Bressani R. Effect of germination on the chemical composition and nutritive value of amaranth grain. Cereal Chemistry. 1990;67(6):519-22.

- Tatsadjieu NL, Etoa FX, Mbofung CM. Drying kinetics, physico-chemical and nutritional characteristics of "Kindimu", a fermented milk-based-sorghum-flour. Journal of Food Technology in Africa. 2004;9(1):17-22.
- 29. Mares LF, Passos MC, Menezes CC. Interference of germination time on chemical composition and antioxidant capacity of white sesame (*Sesamum indicum*). Food Science and Technology. 2018;38:248-53.
- Muyanja CMBK, Kikafunda JK, Narvhus JA, Helgetun K, Langsrud T. Production methods and composition of bushera: A ugandan traditional fermented cereal beverage. African Journal of Food, Agriculture, Nutrition and Development. 2003;3(1):10-19.
- Sood M, Malhotra SR, Sood BC. Effect of processing and cooking on proximate composition of chickpea (*Cicer arietinum*) varieties. Journal of Food Science and Technology (Mysore). 2002;39(1):69-71.
- Uppal V, Bains K. Effect of germination periods and hydrothermal treatments on in vitro protein and starch digestibility of germinated legumes. Journal of Food Science and Technology. 2012;49(2):184-91.
- Jirapa P, Normah H, Zamaliah MM, Asmah R, Mohamad K. Nutritional quality of germinated cowpea flour (Vigna unguiculata) and its application in home prepared powdered weaning foods. Plant Foods for Human Nutrition. 2001;56(3): 203-16.
- Vidal-Valverde C, Frias J, Sierra I, Blazquez I, Lambein F, Kuo YH. New functional legume foods by germination: Effect on the nutritive value of beans, lentils and peas. European Food Research and Technology. 2002;215(6):472-7.
- El-Adawy TA, Rahma EH, El-Bedawey AA, El-Beltagy AE. Nutritional potential and functional properties of germinated mung bean, pea and lentil seeds. Plant Foods for Human Nutrition. 2003;58(3):1-3.

© 2021 Shreeja et al.; This is an Open Access article distributed under the terms of the Creative Commons Attribution License (http://creativecommons.org/licenses/by/4.0), which permits unrestricted use, distribution, and reproduction in any medium, provided the original work is properly cited.

Peer-review history: The peer review history for this paper can be accessed here: http://www.sdiarticle4.com/review-history/64438